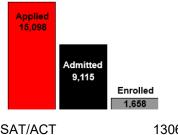
Chapman University

Orange, California 92866



University Profile

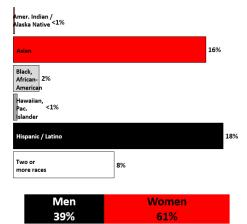
Fall 2021 First Year Class Characteristics



Mean Avg SAT/ACT 1306/28 75th percentile SAT/ACT 1410/31

Geographic Origin 32% 64% ■ California ■ Other **■ Int'l Students**

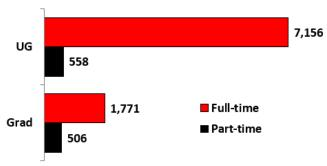
Diversity of Fall '21 Full-time Undergrads



Diversity of Fall '21 Full-time UG+GR



Fall 2021 Headcount Enrollment



First-time First Year Retained to 2nd Year

Fall 2020 Full-time Cohort

Graduation Rates (2013 FT First Year Cohort)

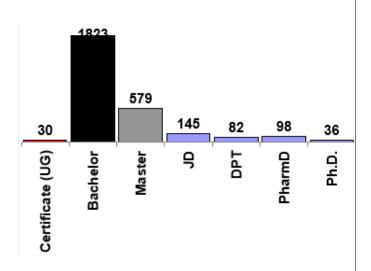
Overall Men Women Nonresident Alien Latino/Hispanic Amer Ind/AK Ntv Asian Black/Afr Amer Ntv HI/Other PI White Two or more races Unknown Students Awarded	4-Yr 72% 65% 76% 70% 76% * 75% 50% * 72% 65% 67% 70%	6-Yr 81% 77% 83% 78% 87% * 82% 56% * 80% 76% 78%	8-Yr 81% 79% 83% 80% 87% * 82% 56% * 81% 78% 78%
Unknown	67%	78%	78%
Pell Grant Students Awarded Subsidized Federal	73%	84%	84%
Loan (but not Pell) Students Awarded Neither Pell Nor Federal Sub Loan * Cell size is fewer than five stude	72% ents	79%	81%

Instructional Faculty Fall 2021

12:1
555
644

Recent Graduates

Degrees Awarded (July 1, 2020 – June 30, 2021) Characteristics of Degree Recipients 2020-21



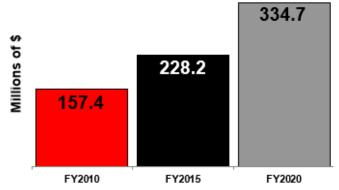
	<u>UG</u>	<u>Master</u>	<u>Doctoral</u>
Men Women Unknown	39% 61% N/A	33% 67% N/A	42% 58% N/A
Nonresident Alien Hispanic/Latino Amer Ind/AK Ntv Asian Black/Afr Amer Ntv HI/Other PI White Two or more races Unknown	4% 17% <1% 12% 2% <1% 52% 6%	11% 21% <1% 15% 3% 0% 42% 5%	3% 14% 0% 34% 3% 0% 34% 6%

Degrees in Key Areas (2020-21)

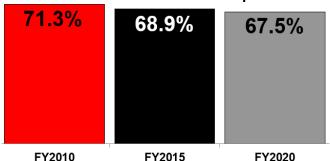
Business Administration (BS)	471
Communication Studies (BA)	95
English (BA, MA)	43
Film Production (BFA, MFA)	79
Law (JD, LLM)	160
Physical Therapy (DPT)	82
Psychology (BA, MFT)	_135

Financial Information

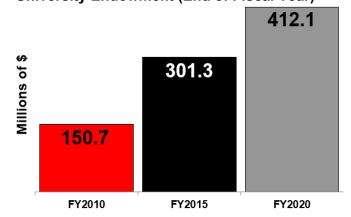
Educational Expenditures



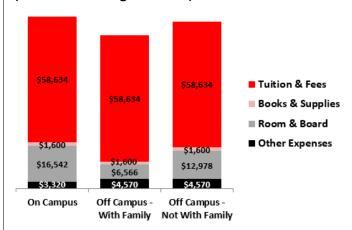
Instruction and Academic Support Expenses as Percent of Total Educational Expenses



University Endowment (End of Fiscal Year)



Estimated Costs of Attendance (2021-22 Undergraduates)



Fall 2020 Full-Time First-Time Frosh Awarded Financial Aid by Type:

Any Grant	91%
Federal Grants	79%
Pell Grants	20%
Other Fed Grants	79%
State/Local Grants	16%
Institutional Grants	87%
Any Loans	55%
Federal Loans	54%
Other Loans	4%
Average grant amount	\$30,614
Average loan amount	\$7,024

Total Annual Grant Aid Awarded to all Undergraduate Students (2020-21):

\$163,282,051

Total Undergraduate Students Awarded Pell Grant (2020-21): 19%



About Chapman

Located in the city of Orange, Chapman is one of the oldest, most prestigious private universities in California and is the largest independent university in Orange County. Founded in 1861, Chapman University is recognized for its liberal arts core, distinguished faculty, innovative programs, and personalized attention to students. The mission of Chapman University is to provide a personalized education of distinction that leads to inquiring, ethical and productive lives as global citizens.